maple

Introducing our new family coverage sharing features

Before, all family members would access care from one shared Maple account



Now, family members 18+ can have their own Maple accounts and share the same coverage

With their own account, adult family members can:

- ✓ Log in with their secure credentials
- ✓ Initiate their own consultations
- Manage their health records independently

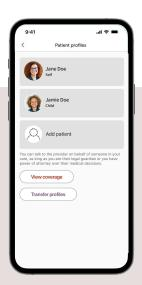


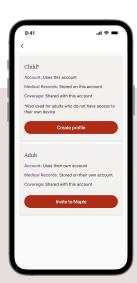
maple

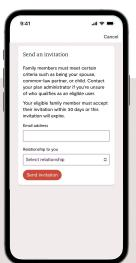
How it works

Share your virtual care coverage with an adult dependent (18+)

- 1. Click "Patient profiles" and select "Add patient"
- 2. Select "Adult" as the patient type
- 3. Enter their email address and relationship to you
- 4. Your family member will follow instructions to set up their new account



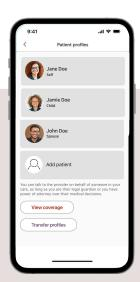




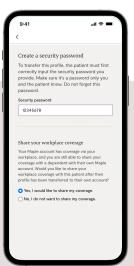


Transfer an existing patient (18+) to their own account

- 1. Click "Patient profiles" and select "Transfer profiles"
- 2. Enter their email address and relationship to you
- 3. Enter a security password and share it with your dependent
- 4. Your family member will follow instructions to set up their new account, transferring their medical history







John, create your own Maple maple Hi John, set up your account now.